

SURFACE PREP

The exciting new roster of TEC® surface preparation products that deliver installation advantages and improved product performance.





OUR ALL-STARS



TEC® LiquiDam EZ™ Moisture Vapor Barrier Page 3



TEC® LiquiDam™ Penetrating Moisture Vapor Barrier Page 4



TEC® Multipurpose Primer

Page 5



TEC® Level Set® Epoxy Primer Page 6



TEC® HydraFlex™ Waterproofing Crack Isolation Membrane Page 7



TEC® Flex-Guard Crack Isolation System Page 8



TEC® Speed-Flex Crack Isolation System Page 9



TEC® Crack Isolation Sheet Membrane Page 10



TEC® Feather Edge Skim Coat Page 11



TEC® Floor Patch Pro

Page 12



TEC® Fast-Set Deep Patch

Page 13



TEC® VersaPatch® Latex Modified Floor Patch Page 14



TEC® Level Set® 300 Self-Leveling Underlayment Page 15



TEC® Level Set® 200 Self-Leveling Underlayment Page 16



TEC® Level Set® DP3 Self-Leveling Underlayment Page 17



TEC® Level Set® LW-60 High Quality, Ultra-Light Self-Leveling Underlayment Page 18



TEC® Level Set® Wear Topping Page 19

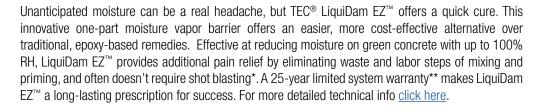
Play 1: Moisture Mitigation



The new RX for high RH.



Introducing TEC[®] LiquiDam EZ[™] – a Breakthrough in Moisture Mitigation.



Don't let moisture vapor emissions ruin your day. Save time, labor and money the EZ way!



^{*}Shot blasting may not be required for clean, sound concrete. No primer required before the application of surface preparation products.



Play 1: Moisture Mitigation





With over 18 million square feet of successful flooring installations over concrete with high MVER, the LiquiDam™ formula is a proven moisture mitigation solution. Ideal for damp or new concrete, TEC® LiquiDam™ cures in as little as 4-5 hours, to allow for same-day flooring installation, and also provides a visual assurance of coverage during application. Additionally, shot blasting may not be required before application, and the 2-part system has zero VOC, to contribute to LEED® project points. For more detailed technical info click here.

Don't let moisture vapor emissions ruin your day. Rely on LiquiDam™ from TEC®, to help you keep your timeline intact.















on epoxy coating

on cold-rolled steel

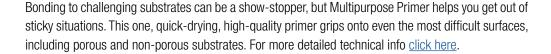


on glazed ceramic tile

and more...



TEC® Multipurpose Primer



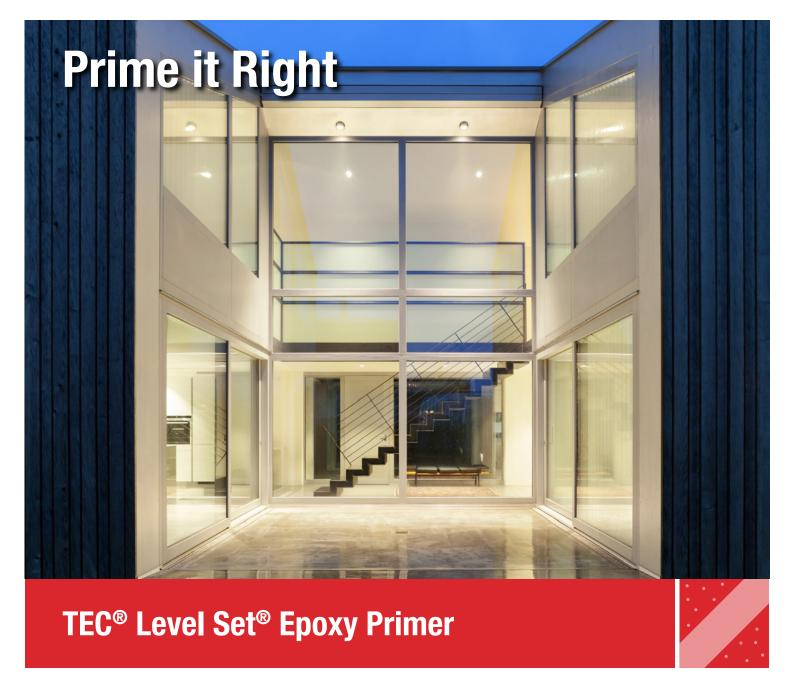






Play 2: Primers





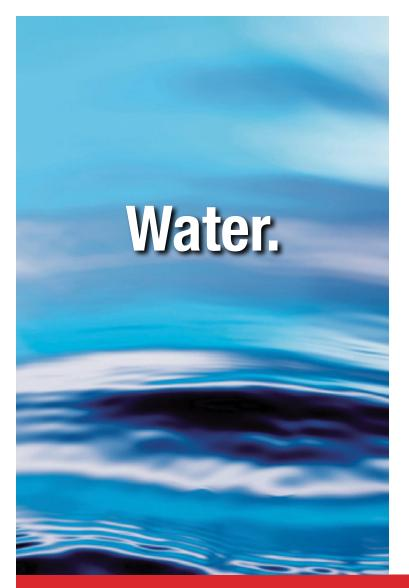
When you're on a job that requires a quick turnaround, you need a dependable, fast-setting primer. With dry-time of 3-4 hours, Level Set® Epoxy Primer allows you to install TEC® Level Set® underlayments or polished wear topping indoors the same day. This quality primer is also required prior to decorative concrete applications of TEC® Level Set® Wear Topping. For more detailed technical info <u>click here</u>.

Trust Level Set® Epoxy Primer for a strong, durable bond to expedite flooring installations and polished wear topping applications.









Proof.



HydraFlex™ Waterproofing Crack Isolation Membrane



HydraFlexTM is a ready-to-use flexible, mold and mildew resistant waterproofing crack isolation membrane that can be used in both interior and exterior applications. It forms a smooth, monolithic and watertight surface over walls, floors and ceilings. HydraFlexTM membrane stops in-plane cracks up to 1/4" (6 mm) wide at the subfloor from telegraphing through to ceramic, porcelain and stone tile. It applies and dries quickly. After two coats, you're ready to install the same day. For more detailed technical info click here.

Let HydraFlex[™] **protect your tile installations.**









Properly treating concrete cracks and control joints can be time consuming, but Flex-Guard offers a simple, quality solution. This one-of-a-kind, peel-and-stick crack-isolation system helps prevent indoor and outdoor substrate cracks from telegraphing through to the tile. Quick and easy to install, Flex-Guard doesn't require primer prior to application. For more detailed technical info click here.

Peel, stick and install Flex-Guard over indoor or outdoor substrate cracks and joints.









Properly treating concrete cracks and control joints can be time consuming, but Speed-Flex offers a quick and easy solution. This peel-and-stick crack-isolation system bridges indoor substrate cracks and control joints to protect tile from in-plane cracks and movement. At 15 mil in thickness, this extremely low-profile crack-isolation mat has minimal floor buildup. For more detailed technical info click here.

Peel, stick and install Speed-Flex over indoor substrate cracks and control joints.









The TEC® System now includes the Crack Isolation Sheet Membrane — a peel and stick underlayment designed for use under ceramic tile, natural stone or other hard surface flooring, to reduce surface cracking and contribute to sound suppression in commercial or residential settings. For more detailed technical info click here.

- Peel and stick for quick and easy installation start floor installation immediately after product is set in place
- Allows for lower profile finished floor sheet is only 40 mil thick without release liner
- Protects ceramic tile, natural stone or other hard surface flooring from in-plane cracks and movement up to 3/8" (9 mm)
- Meets or exceeds ANSI A118.12









When you need an edge, Feather Edge is a proven skim coat solution. With exceptional performance and bond strength, Feather Edge effortlessly transitions surface areas, and smooths, skim coats and levels substrate irregularities to allow installation of most floor coverings in as little as 15-20 minutes. For more detailed technical info click here.

Turn to Feather Edge to smooth surface areas, and fly through even your most demanding installations.





Play 4: Skimcoats and Patches





What's your go-to patching product? Floor Patch Pro is an installer favorite for patching large substrate imperfections and small surface irregularities. This product can be applied up to 2" thick, and can also be used as a skim coat and as an embossing leveler. Designed to deliver workability for easy application, this installer-friendly patch allows you to begin setting most tile and flooring in as little as 30 minutes. For more detailed technical info click here.

Depend on Floor Patch Pro as your day-to-day multipurpose patch that allows most floor covering installations in as little as 30 minutes.





Play 4: Skimcoats and Patches





If a subfloor has imperfections, eventually the floor will too. Fast-Set Deep Patch is designed to fill deep voids in the substrate up to 1.5" in a single application. This patching product, enthusiastically used by pros, is ideal for ramping, and effortlessly transitioning surface areas. Producing a walkable surface in one hour, there's a good reason it's called Fast-Set Deep Patch. For more detailed technical info click here.

Pick up Fast Set Deep Patch for ramping and deep fills up to 1.5".





Play 4: Skimcoats and Patches





When timelines are tight, you need a floor patch you can trust to get the job done right. VersaPatch® is a fast-setting cement-based patch ideal for filling cracks and voids from a featheredge up to ½" deep. This pro-trusted patch is convenient for small residential or large commercial jobs, and allows you to begin setting most flooring in as little as 30 minutes. For more detailed technical info click here.

Select VersaPatch® for your routine floor patching needs for featheredge up to 1/2" applications.







When Quick Turnarounds Count



TEC® Level Set® 300 Self-Leveling Underlayment



Surface imperfections can slow you down, but Level Set® 300 allows you to quickly smooth substrates to get your flooring projects off to a good start. Ideal for quick turnarounds, Level Set® 300 is a premium underlayment that provides flat, extremely smooth and durable surfaces that are walkable in 2-3 hours. For more detailed technical info click here.

Fast track surface preparation with high-level performance. Level Set® 300 allows you to achieve success and move on.









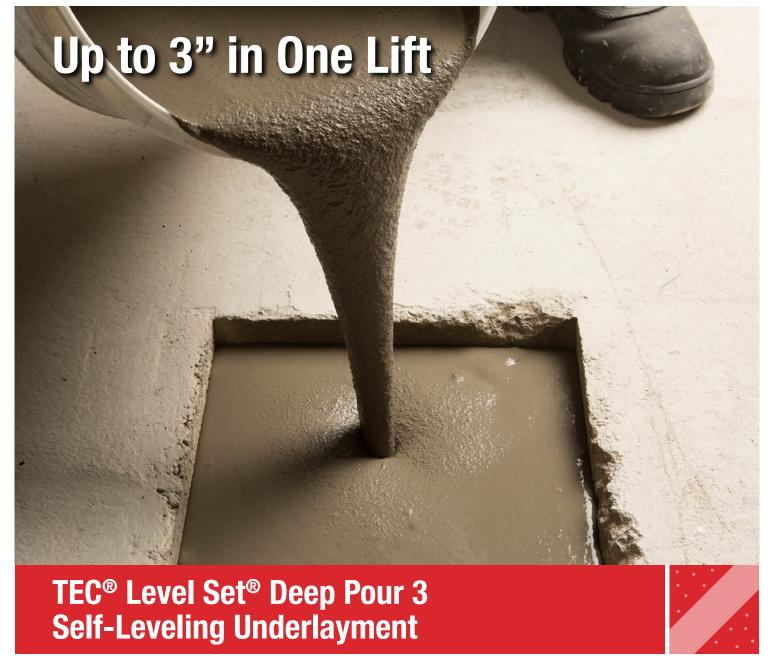
Every installer needs a quality self-leveling underlayment they can depend on. Level Set® 200 Self-Leveling Underlayment delivers extended 25-35 minute working time without compromising flooring installation time. With great flow properties, Level-Set® 200 produces a smooth, walkable surface in 3-4 hours so you can install non-moisture sensitive tile and stone in 4 hours, and moisture-sensitive floor covering in 16-24 hours. For more detailed technical info click here.

Rely on Level Set® 200 to deliver excellent workability for a smooth surface, and install non-moisture sensitive tile the same day.









Discovering deep voids in your substrate shouldn't bring you down. Deep Pour 3 Self-Leveling Underlayment helps you power through your project to quickly fill deep trenches up to 3" in one lift, without aggregate. When dry, Deep Pour 3 gives you a strong, smooth, durable surface that's walkable in three to four hours. For more detailed technical info click here.

Count on Deep Pour 3 for consistent thick-build applications without compromising return-to-traffic timing.









Multi-level new construction is on the rise, and many of these buildings face high load-bearing restrictions. When the weight of building materials matters, Level Set® LW-60 is an ideal underlayment. LW-60 is 50% lighter than traditional self-levelers without sacrificing coverage. Its fluid consistency is easy to apply, and creates a level and smooth surface that's walkable in 3-4 hours. For more detailed technical info click here.

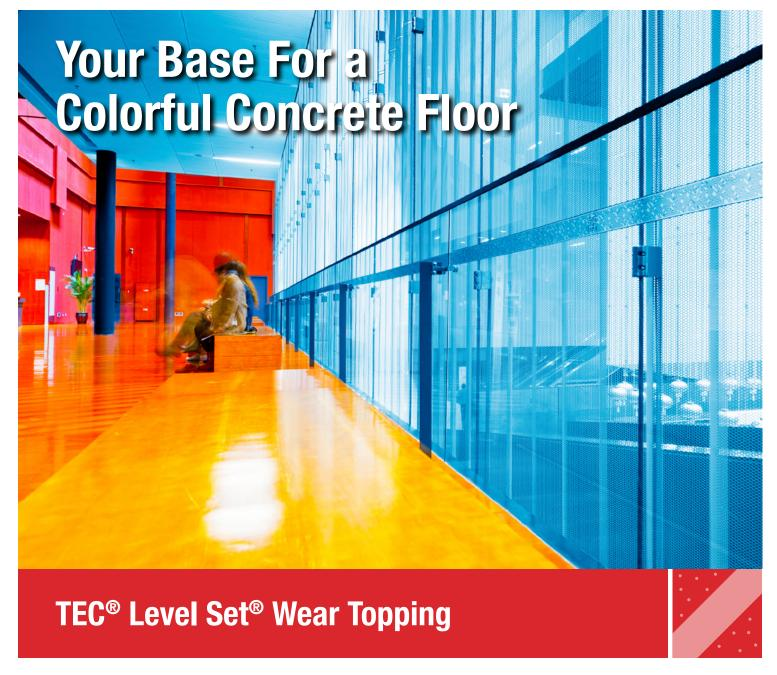
Build up and up with ultra-lightweight Level Set® LW-60. The sky's the limit with this ultra-smooth SLU.





Play 6: Overlayments





Imagine the possibilities with Level Set® Wear Topping. This premium, decorative concrete overlayment allows you to finish your project with style. The product is available in three base colors, and gives you the flexibility to add colorant at the time of mixing to support your design requirements. Very smooth, rapid setting and ideal for high traffic areas, Level Set® Wear Topping also accepts stains, sealants and coatings in 24 hours. For more detailed technical info click here.

Pour on Level Set® Wear Topping for a decorative concrete finish. Add your favorite colors to create an extra strong, extra smooth surface that makes your ideas shine.

